Modular Cooking Range Line 900XP 4-Burner Gas Boiling Top



391002 (E9GCGH4C00)

4-burner (1x10 kW, 3x6 kW) gas boiling top

Short Form Specification

Item No.

To be installed on open base installations, bridging supports or cantilever systems. High efficiency flower flame burners with continuous power regulations and optimized combustion. Flame failure device as standard on burners to protect against accidental extinguishing. Exterior panels of unit in stainless steel with Scotch Brite finish. Pan supports in heavy duty cast iron. Extra strength work top in heavy duty 2 mm stainless steel. Rightangled side edges to allow flush-fitting junction between units.

Main Features

- Unit to be mounted on open base cupboards, bridging supports or cantilever systems.
- The three 6 kW and one 10 kW high efficiency burners are available in two different sizes to suit high performing cooking requirements of the most demanding customers:
 - -60 mm burners with continuous power regulation from 1,5 to 6 kW
- -100 mm burners with continuous power regulation from 2.2 kW to 10 kW
- Gas appliance supplied for use with natural or LPG gas, conversion jets supplied as standard.
- Large sized pan support in cast iron (stainless steel as option) with long center fins to allow the use of the largest down to the smallest pans.
- Burners with optimized combustion.
- Flame failure device on each burner protects against gas leakage when accidental extinguishing of the flame occurs.
- Protected pilot light.
- The special design of the control knob system guarantees against water infiltration.
- IPX5 water protection.

Construction

- Unit is 930 mm deep to give a larger working surface area.
- All exterior panels in Stainless Steel with Scotch Brite finishing.
- AISI 304 stainless steel worktop, 2mm thick.
- Model has right-angled side edges to allow flush fitting joints between units, eliminating gaps and possible dirt traps.

Optional Accessories

 Junction sealing kit 	PNC
_	206086 🗆
Draught diverter, 150 mm	PNC
diameter	206132 🗖
• Matching ring for flue condenser,	PNC
150 mm diameter	206133 🗖
 Support for bridge type 	PNC
installation, 800mm	206137 🗖
 Support for bridge type 	PNC
installation, 1000mm	206138 🗖
 Support for bridge type 	PNC
installation, 1200mm	206139 🗖
 Support for bridge type 	PNC
installation, 1400mm	206140 🗖
 Support for bridge type 	PNC
installation, 1600mm	206141 🗖

APPROVAL:





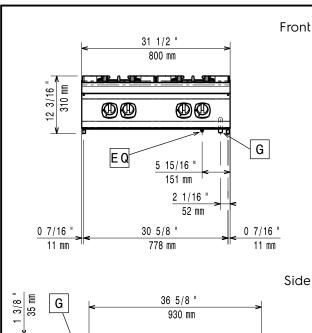
Modular Cooking Range Line 900XP 4-Burner Gas Boiling Top

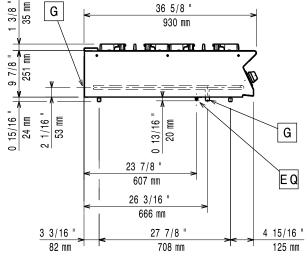
 Single burner radiant plate for pan support 	PNC	206170
 Single burner ribbed plate for direct cooking - fits frontal burners only 	PNC	206172
• Flue condenser for 1 module, 150 mm diameter	PNC	206246
 Water column with swivel arm (water column extension not included) 	PNC	206289
• Water column extension for 900 line	PNC	206290
 Stainless steel double grid for 2 burners 	PNC	206298
• Chimney upstand, 800mm	PNC	206304
Back handrail 800mm, Marine	PNC	206308
Back handrail 1200mm, Marine	PNC	206309
• Wok pan support for open burners (700/900)	PNC	206363
 Kit town gas nozzles (G150) for 900 gas boiling top 	PNC	206384
 Side handrail-right/left hand (900XP) 	PNC	216044
• Frontal handrail, 800mm	PNC	216047
• Frontal handrail, 1200mm	PNC	216049
• Frontal handrail, 1600mm	PNC	216050
 Large handrail - portioning shelf, 400mm 	PNC	216185
 Large handrail - portioning shelf, 800mm 	PNC	216186
 2 side covering panels for top appliances 	PNC	216278
Pressure regulator for gas units	PNC	927225

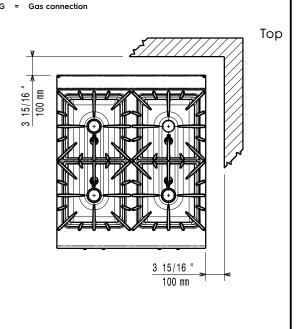




Modular Cooking Range Line 900XP 4-Burner Gas Boiling Top







Gas

Gas Power:

391002 (E9GCGH4C00) 28 kW

Standard gas delivery: Natural Gas G20 (20mbar)

Gas Type Option: LPG; Natural Gas

Gas Inlet: 1/2"

Key Information:

Front Burners Power: 6 - 6 kW

Back Burners Power: 10 - 6 kW

Back Burners Dimension -

mm Ø 100 Ø 60

Front Burners Dimension -

Ø 60 Ø 60 mm 800 mm External dimensions, Width: 250 mm External dimensions, Height: External dimensions, Depth: 930 mm 79 kg Net weight: Shipping weight: 71 kg Shipping height: 530 mm Shipping width: 1020 mm

Shipping volume: 0.46 m³
If appliance is set up or next to or against temperature sensitive furniture or similar, a safety gap of approximately 150 mm should be maintained or some form of heat

860 mm

insulation fitted.

Shipping depth:

Certification group: N9CG



Modular Cooking Range Line 900XP 4-Burner Gas Boiling Top